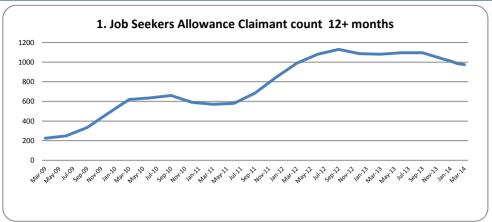
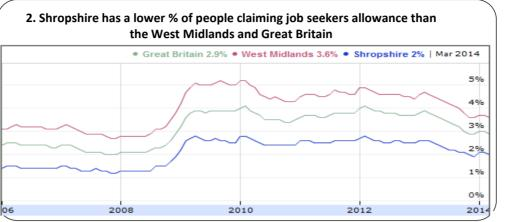
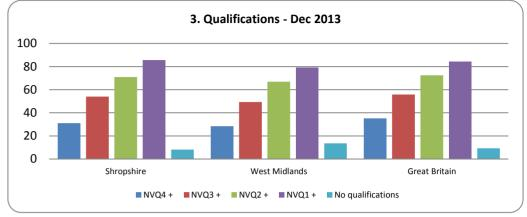
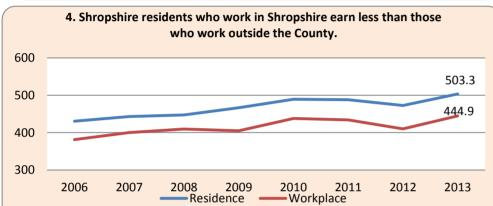
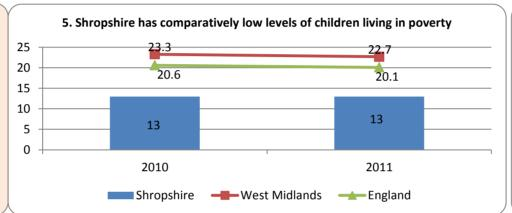
DRAFT - Shropshire Council - Outcome Dashboard: 'I want to feel financially secure and to believe in a positive future for myself and my family'

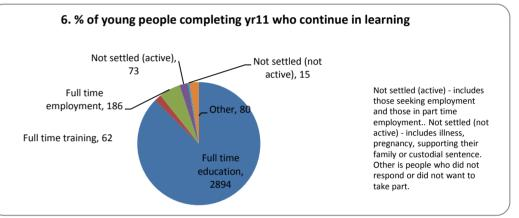


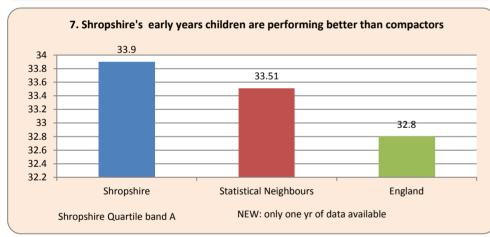


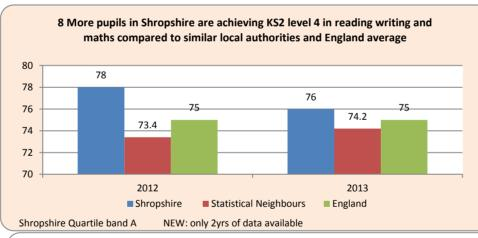


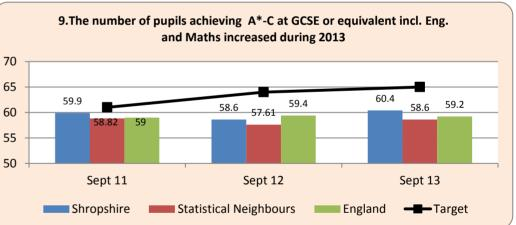


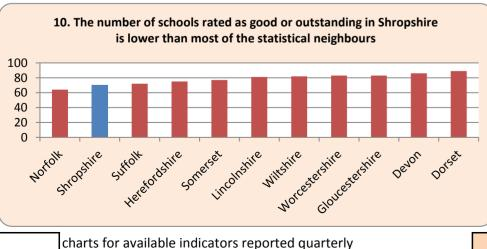


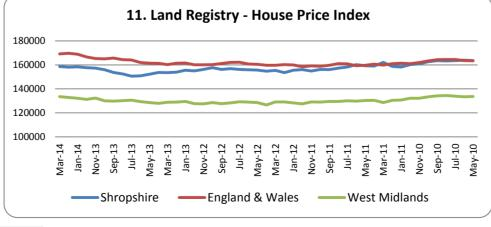




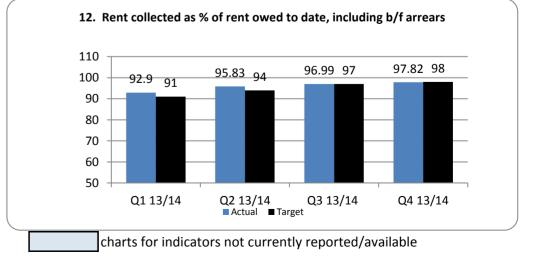








charts for available indicators reported less than quarterly



- 1. JSA Claimant count 12+ months
- 2. Claimant %- Shropshire, West Midlands and GB
- 3. L&S01a 16 to 18 year olds who are not in education, employment or training
- 4. Qualifications Dec 2012
- 5. Workplace vs. Residence Pay
- 6. Shropshire has comparatively low levels of children living in poverty
- 7. New The average total point score (across all the early learning goals)
- 8 % of pupils achieving KS2 level 4 in reading writing and maths
- 9. NIO75 5 or more A*-C at GCSE or equivalent incl. Eng. and Maths
- 10. % of good or outstanding schools in Shropshire compared to statistical neighbours (all schools)
- 11. Infrastructure Site Allocation vs. Developed PLACEHOLDER
- 12. Rent arrears Housing Options PLACEHOLDER